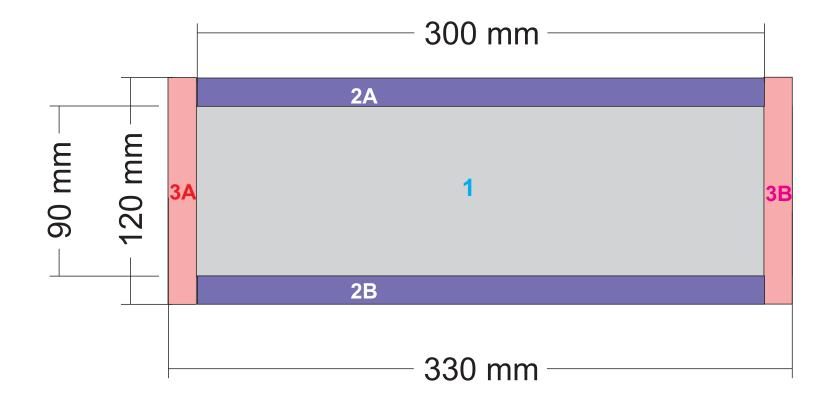
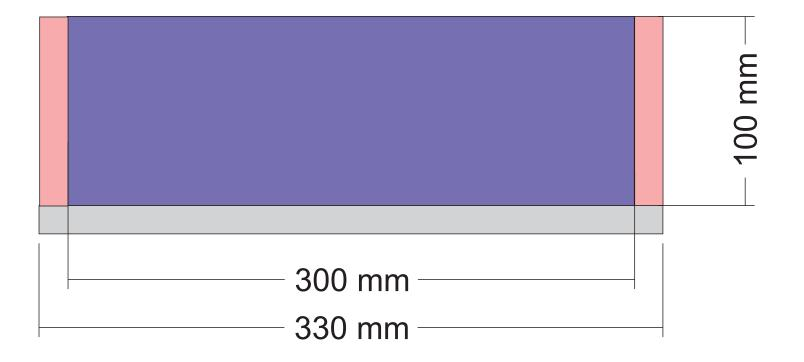


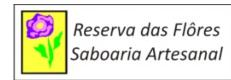
### Roberto Akira



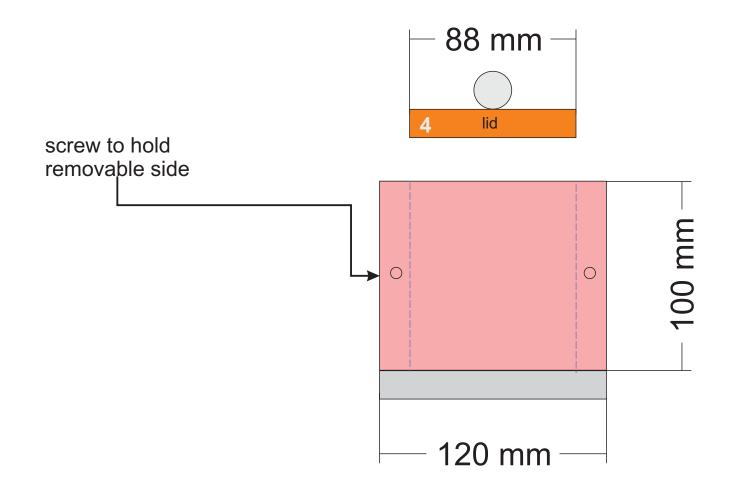


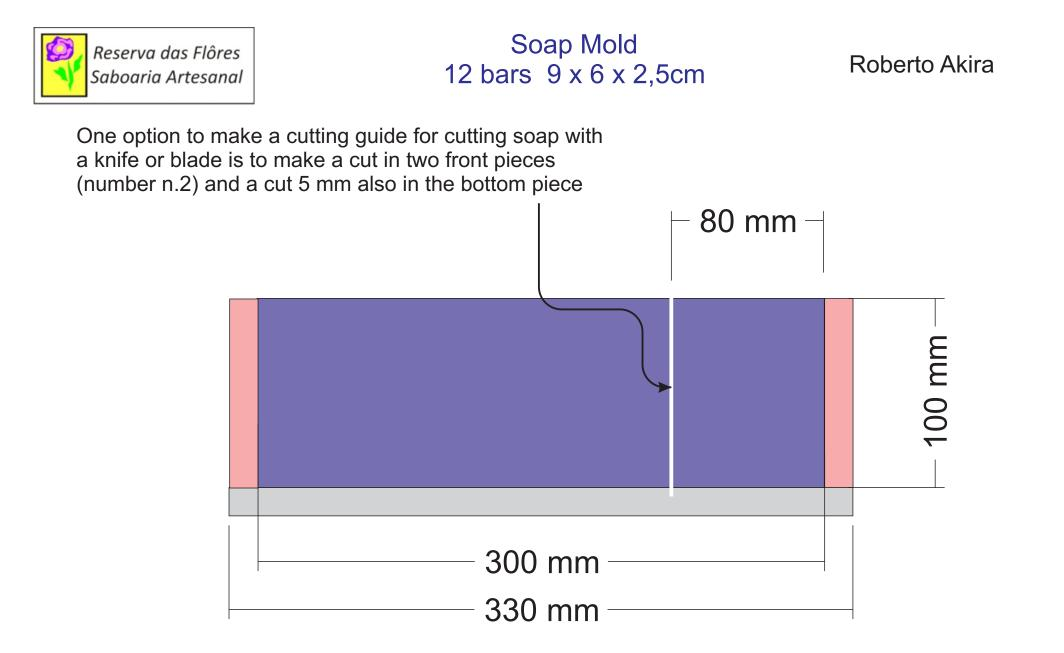
### Roberto Akira





Roberto Akira







### Roberto Akira

# Materials List

### Wood

The best material to make the mold is coated MDF double sided because it facilitates cleaning and is hygienic. Try not to use uncoated MDF because it does no has water resistance, to use apply varnish / paint. Other materials could plywood sheets painted with varnish that is good.

### Parts necessary - thickness of 15mm

piece 1 - one 330 x 120 mm (1) piece 2 - two 300 x 100 mm (2A e 2B) piece 3 - two 120 x 100 mm (3A e 3B) piece 4 - one 298 x 88 mm (4)

## Fixing elements to hold removable side

It takes 4.Two suggestions: one, that I use, is the nut flush and screw with canopy diameter of 1/4 inch. The other fix is to glue a screw1/4 or 6 mm in the wood and then cut off the head and using a wing nut.





Materials